LONDON BOROUGH OF CROYDON AIR QUALITY ACTION PLAN 2024 – 2029

To ADD IMAGE

Foreword from Croydon's Executive Mayor/The Cabinet Member for Streets & Environment and/or the Director of Public Health "to be inserted following consultation"

Foreword from Croydon's Executive Mayor/The Cabinet Member for Streets & Environment and/or the Director of Public Health

"to be inserted following consultation"

CONTENTS

- 1. Introduction
- 2. What is our approach
- 3. Air Quality Monitoring
- 4. Measuring impact
- 5. Action Plan



1. Introduction

This report outlines the actions that Croydon will deliver between 2024-2029 in order to reduce concentrations of pollution and exposure to pollution; thereby positively impacting on the health and quality of life of residents and visitors to the borough.

It has been developed in recognition of the legal requirement on the local authority to work towards air quality objectives under Part IV of the Environment Act 1995 and relevant regulations made under that part and to meet the requirements of the London Local Air Quality Management statutory process¹.

Progress on Air Quality Action Plan 2017-2022

This Air Quality Action Plan (AQAP) has been produced as part of our duty to London Local Air Quality Management. It outlines the action we will take to improve air quality in Croydon between 2024-2029. Amendment to dates has been approved by the GLA.

This action plan replaces the previous action plan which ran from 2017-2022. Highlights of successful projects delivered through the last action plan include:

Monitoring and other core statutory duties:

• We have continued to monitor Air Quality and increased the network using lamp post AQ sensors, the majority of which are located in central Croydon. In 2022, the network consisted of 38 sensors.

Cleaner Transport

• Electric Vehicle Charging Points (EVCPs)

 Croydon had 380 slow/fast public charging points (EVCP) by 2022, mainly installed from 2017 onwards (with some older EVCP removed): approx. 340 through the council, 40 commercial on private land.

Cleaner Air

o **Idling Vehicles** Multiple spot checks were carried out at bus stands in response to reports and complaints from the public. 5 anti-idling events were held outside schools where pupils and volunteers engaged with drivers to raise awareness about the negative impacts of idling vehicles on local air quality

¹ LLAQM Policy and Technical Guidance. https://www.london.gov.uk/what-we-do/environment/pollution-and-air-quality/working-boroughs

Public Health and Awareness Raising

- As part of the Pan London Anti Idling project, AQ workshops were held at 6 primary schools, reaching a total of 895 pupils. In addition, 5 anti-idling events were held outside schools where pupils and volunteers engaged with drivers to raise awareness about the negative impacts of idling vehicles on local air quality. A total of 39 Volunteers took part in this initiative. The council also made a video promotion for school engagement which was shared via social media.
- Carried out air quality audits in primary schools located in the worst polluted areas in Croydon. 10 schools were shortlisted following a ranking exercise and a trial audit was carried out.

Localised Solutions

Implemented school streets there are currently 14 permanent Healthy School Streets. A further 42 Healthy School Streets have been implemented but not yet confirmed as permanent. 10 were implemented during 2019-20 and 32 were implemented during 2022-23
 Green Infrastructure. We installed 60 new planting bays alongside roads in the borough's neighbourhoods, funded by the Mayor of London.

Air pollution is associated with a number of adverse health impacts. It is recognised as a contributing factor in the onset of heart disease and cancer. Additionally, air pollution particularly affects the most vulnerable in society: children and older people, and those with heart and lung conditions. There is also often a strong correlation with equalities issues, because areas with poor air quality are also often the less affluent areas^{2,3}. The annual health costs to society of the impacts of air pollution in the UK is estimated to be roughly £15 billion⁴. Croydon is committed to reducing the exposure of people in Croydon to poor air quality in order to improve health.

² Environmental equity, air quality, socioeconomic status and respiratory health, 2010.

³ Air quality and social deprivation in the UK: an environmental inequalities analysis, 2006.

⁴ Defra. Air Pollution: Action in a Changing Climate, March 2010

What we want to achieve with this plan

Our Vision

Mayor's Business plan 2022-2026

Croydon is a place of opportunity for business, earning and learning

Support the regeneration of Croydon's town and district centres, seeking inward investment and grants

Croydon is a cleaner, safer and healthier place, a borough we're proud to call home

Lead action to reduce carbon emissions in Croydon

People can lead healthier and independent lives for longer

Work closely with health services and the VCFS to improve resident health and reduce health inequalities

What are Croydon's Air Quality Priorities

To reduce exposure to air pollution and to raise awareness for residents and those who work in Croydon. It has been estimated that up to 40% of pollution in Croydon is from outside London and Europe therefore actions to reduce pollution in Croydon are limited. Therefore we need to engage with residents and businesses to reduce exposure to air pollution and to raise awareness to change people's behaviour by encouraging people to walk and cycle more so they can live healthier and more pleasant lives. By working with Public Health and others we want to raise awareness through school projects, local community projects and local businesses, so there is pride in Croydon

The **Mayor's Business plan 2022–2026** sets out priorities to make Croydon a place of opportunity for businesses, earning and learning by supporting the regeneration of Croydon's town and district centres through investment and grants; ensuring that Croydon is a cleaner, safer and healthier place we're proud to call home; and be a place where people can lead healthier and independent lives, by working closely with health services and VCFS to improve resident health and reduce health inequalities.

2. What is our approach?

The Air Quality Action Plan focuses on five key themes:

These themes are how we organize and think about our work. Throughout our work, we need to ensure we focus on the key questions of:

- 1) How do we identify who this work is for and targeting?
- 2) How do we support those at risk?
- 3) How do we protect those at risk?
- 4) How do we make sure those people are engaged and part of the process?
- 5) How do we know our work is achieving the results we want?

How will we deliver this?

- We will continue meeting with the Air Quality Action Plan Steering group led by the Pollution Team that draws in our statutory partners to implement and oversee the delivery of this plan.
- Each of the five themes will be developed further with members of the statutory partners, the voluntary sector and other organisations. This is outlined in the "What we will do" section of each template.
- We will work with Public Health to identify further interventions and projects that can be delivered in Croydon over the next five years.
- Wherever possible, we will draw in additional funding from the Mayor's Air Quality Fund (MAQF) and the DEFRA Air Quality Fund, to supplement and build on this plan.

We have developed actions that can be considered under six broad topics:

- Monitoring and other core statutory duties: Croydon has maintained its continuous monitoring network and increased the network using lamp post AQ sensors. This improves information about changes in air quality over time. The new equipment also allows the Council to monitor more pollutants that are in the air. The Council has made the information publicly available to help inform about air pollution.
- Emissions from developments and buildings: emissions from buildings account for about 21% of the NO_X emissions across London, so are an important source of NO₂. Croydon seeks to reduce emissions from fuel combustion. This aim aligns with Croydon's Carbon Neutral Plan.
- **Public health and awareness raising**: Increasing awareness can drive behavioural change that lowers emissions and informs the public how to reduce their exposure to air pollution;

- **Delivery servicing and freight**: Goods and service vehicles are usually diesel powered and have high NO₂ emissions. Low emission logistics requires alternatively fuelled vehicles to combat air pollution from this source;
- **Borough fleet actions**: Croydon's fleet includes light and heavy duty diesel-fuelled vehicles such as mini buses and refuse collection vehicles with high primary NO₂ emissions. Croydon will review its own fleet procurement to lead by example;
- Localised solutions: Supporting neighbourhoods to introduce information or undertake actions to improve air quality
- Cleaner transport: Road transport is the main source of air pollution in London. There is a need to incentivise a modal shift to walking, cycling and ultra-low emission vehicles (such as electric).

Our key priorities for 2024-2029 are:-

- 1. Work towards the 2005 WHO guidelines for PM_{2.5} with a target of compliance deadline by 2030 and review the emerging policies from the GLA in respect of the 2021 WHO guidelines
- 2. Increase the network of air quality monitoring across the borough
- 3. Continue to engage schools with the introduction of Croydon Healthy School Streets (this can include traffic calming measures, Air Quality audits and increase of green infrastructure working with Trees for Cities).
- 4. Ensure enforcement of Non-Road Mobile Machinery (NRMM) air quality policies in Croydon.
- 5. Minimise emissions from construction and develop draft Section 106 guidance for air quality and planning;
- 6. Continue to raise awareness and encourage behaviour changes through air quality campaigns
- 7. Assess potential impact of installing Ultra-Low Emission Vehicle (ULEV) infrastructure (increase uptake of electric vehicles and ensure electric vehicle charging infrastructure provision and maintenance keeps pace with growth in Croydon)
- 8. Reduce emissions from wood burning reduce particulate emissions from wood burning in the home by an awareness campaign
- 9. Assess the wider role of fleet within the services the Council provides to ascertain compatibility with the Council's air quality aims.
- 10. Provide new cycling and walking infrastructure and assess air quality impacts of new infrastructure.

This action plan sets out how Croydon Council will effectively deliver against the above broad themes and key priorities, thereby improving air quality issues that are within the Council's control and through leading by example. However, it is important to recognise that these are local drivers aimed at tackling air pollution and that air pollution by its very nature is cross boundary.

Engagement with partners and communities can make a difference to air quality in the borough. Croydon Council will continue its positive work with partners and communities, as the council deliver's this new action plan over the next five years.

This AQAP outlines how the council will plan to use local levers under our control to greatest effect in tackling air quality.

However, there are many air quality policy areas outside the Council's influence (such as Euro standards, national vehicle taxation policy, taxis and buses) and Croydon council will continue to work with and lobby regional and central government on policies and issues beyond Croydon's direct control.

2. Air Quality Monitoring

Summary of current air quality in Croydon

The 2019 UK Clean Air Strategy provides the overarching strategic framework for air quality management in the UK and contains national air quality standards and objectives established by the Government to protect human health. The Strategy objectives take into account limit values set under EU Directives that member states are legally required to achieve by their target dates. On leaving the EU, the UK incorporated this requirement into national law.

Reviewing Croydon's monitoring data over the last few years shows that Croydon is meeting all of the national objectives other than for Nitrogen Dioxide (NO₂). The monitoring data in 2020 was influenced by the reduced traffic flows in response to the COVID-19 lockdowns. The 2016 London Atmospheric Emission Inventory concentration maps show that there are areas in Croydon that exceed the legal objectives.

Croydon has four continuous air quality monitoring stations located in London Road, Norbury; Norbury Manor school, Norbury; Wellesley Road/Park Lane and at the Fiveways junction, Purley Way. Details can be found at:

http://www.londonair.org.uk/london/asp/publicbulletin.asp?la_id=8. Additional data from the London Atmospheric Inventory (LAEI) 2013 can be found at https://data.london.gov.uk/dataset/london-atmospheric-emissions-inventory-2013

For full details of current air quality in Croydon please review our Annual Status report which can be found on the Love Clean Air website (http://lovecleanair.org/local-air/local-reporting/croydon-2/#.)

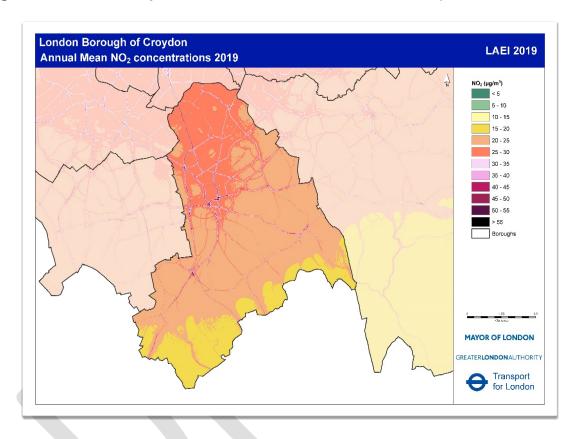
For $PM_{2.5}$ the legal objective is far higher than the World Health Organisation (WHO) recommended guideline limit. For this reason, the Mayor for London's London Environment Strategy commits to meeting the 2005 WHO health-based guideline limits across London by 2030. Current air quality data indicates that Croydon is exceeding World Health Organisation guideline $PM_{2.5}$ limits. Developing measures to reduce $PM_{2.5}$ will be important to help achieve this 2030 target.

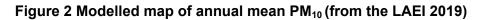
Particular Matter (PM) is the term for a mixture of solid particles and liquid <u>droplets found</u> in the air. Some particles, such as dust, dirt, soot, or smoke, are large or dark enough to be seen with the naked eye. Others are so small they can only be detected using an electron microscope.

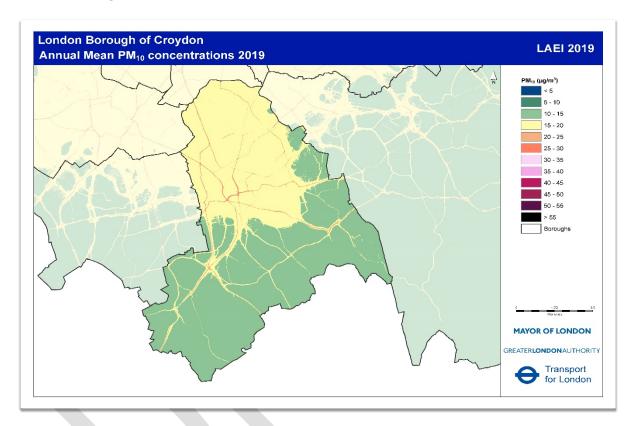
Particle pollution includes:

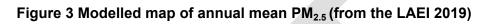
• **PM**₁₀ are inhalable particles, with diameters that are generally 10 micrometres and smaller and **PM**_{2.5} are fine inhalable particles, with diameters that are generally 2.5 micrometres and smaller. In comparison a diameter of a single hair from your head is about 70 micrometres in diameter – making it about 30 times larger than the largest fine particle.

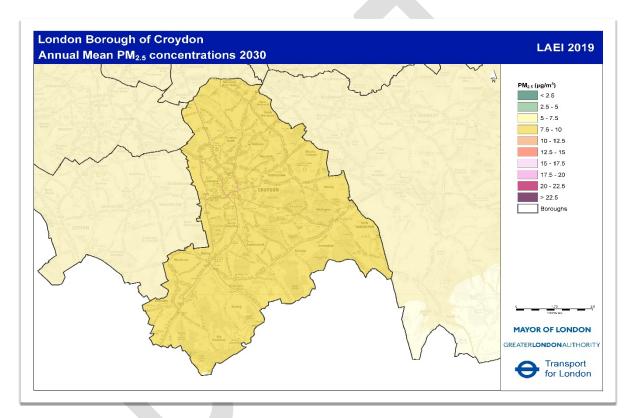












AQMA's and Focus areas

In Croydon an Air Quality Management Area (AQMA) has previously been declared for the whole of the borough.

The AQMA has been declared for the following pollutant/s: Nitrogen dioxide – because Croydon is failing to meet the EU annual average limit for this pollutant at some of our monitoring stations and modelling indicates it is being breached at a number of other locations.

An air quality Focus Area is a location that has been identified as having high levels of pollution and human exposure. There are five focus areas in the borough. These are:

Norbury London Road
Thornton Heath Brigstock Rd/High St/Whitehorse
Lane
Waddon Fiveways Corner
Thornton Heath Pond and London Road to St
James Road
Purley Cross

Sources of Pollution in Croydon

Pollution in Croydon comes from a variety of sources. This includes pollution from sources outside of the borough and, in the case of particulate matter, a significant proportion of this comes from outside of London and even the UK.

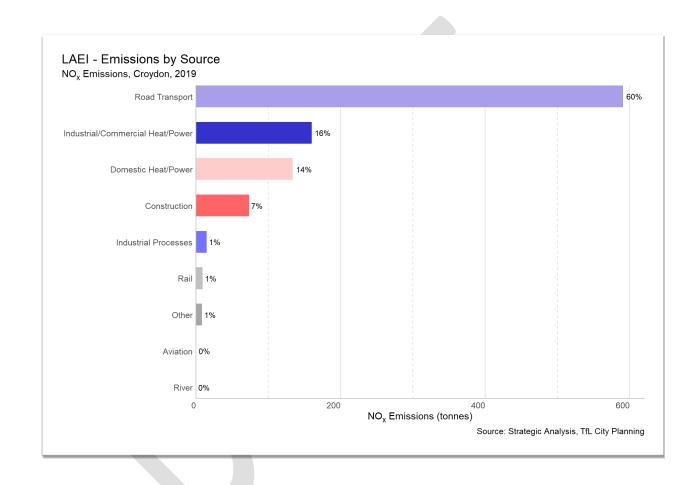
Figures 5, 6 and 7 show the sources of pollution in the borough. They show that of the pollution that originates in the borough the main sources of NO₂ are road transport at 60% with industrial/commercial heat and power at 16%, domestic and commercial gas heating at 14% and construction at 10%.

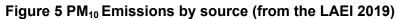
The main sources of PM 2.5 are road transport at 34%, domestic biomass (wood burning) at 26%, domestic heat/power at 10%, construction at 10%.

Croydon has a number of industrial sources in the borough known as Part B processes. There are a total of 75 processes in Croydon, the majority being dry cleaners but also petrol stations, one crematorium, one cement batching plant and two vehicle resprayers. There is an aggregate site which is enforced by the Environment Agency (EA). In addition there is one Part A process, a gas powered energy plant which is enforced by the EA.

Air quality can also be affected by the ongoing and future growth in central Croydon which is undergoing significant change. As more development occurs and the residential, working and visiting population increases, this can create more pollution which needs to be managed.

Figure 4 NOx Emissions by source (from the LAEI 2019)





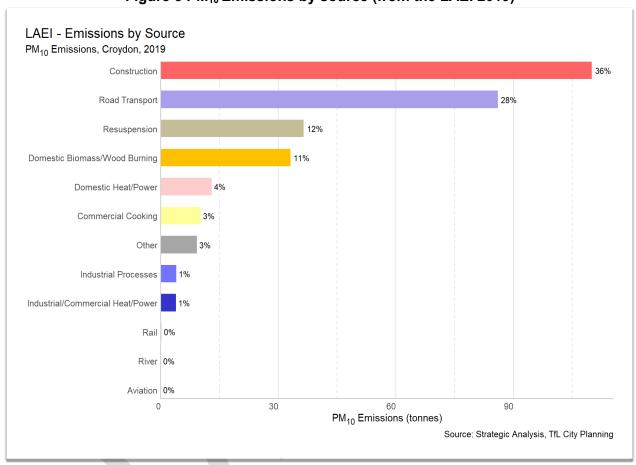
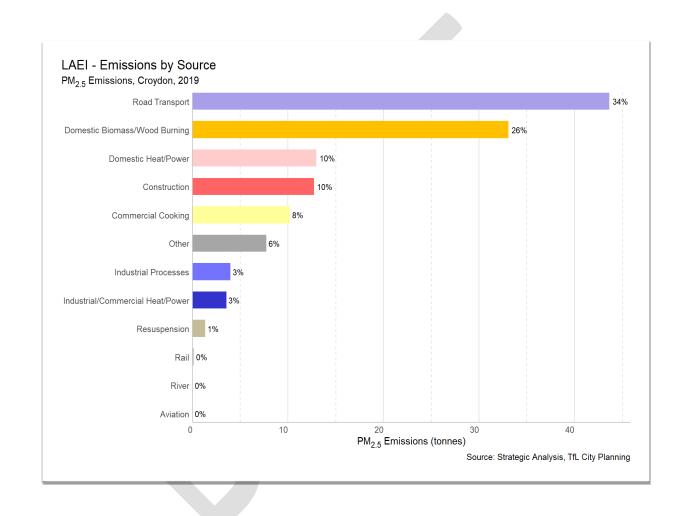


Figure 6 PM_{2.5} Emissions by source (from the LAEI 2019)



3. Measuring Impact

For the plan to succeed, Croydon must be clear about what it is attempting to achieve and how it will be measured. This is a complex area with many interlinked elements, both short and long term, and measuring our impact is both challenging and necessary if Croydon is to succeed.

Our top line measures:

- Monitoring and other core statutory duties To improve information about changes in air quality over time
- Emissions from developments and buildings Seek to reduce emissions from fuel combustion
- **Public health and awareness raising –** Increasing awareness can drive behavioural change that lowers emissions, and informs the public how to reduce their exposure to air pollution
- Delivery servicing and freight Seek to increase alternatively fuelled vehicles to combat air pollution from this source
- Borough fleet actions Croydon will review its own fleet procurement to lead by example
- Localised solutions Supporting neighbourhoods by providing information or undertake actions to improve air quality
- Cleaner transport There is a need to incentivise a modal shift to sustainable and active travel such as walking, cycling and ultra-low emission vehicles (such as electric)

Theme & project performance targets

Each of the five themes that contribute to delivering our top line measures will have specific performance targets and metrics developed that both measure the impact of the work. As outlined under our commitments to co-production, these will be further developed with the community and voluntary sector over the lifespan of this action plan. Every project intervention or action within the plan must be accompanied by a measurement of outcome and impact where possible for it to be agreed by the steering group board.

Public Health analysis & support

It is important to recognise the expertise and value of Public Health led evaluation in any intervention. We will involve and work with The Director of Public Health and her senior team to ensure that the principles and tools of public health analysis are embedded throughout all

our work in delivering this plan. The Director of PH has identified some dedicated time of a Consultant in Public Health to support this work.

How will it be monitored?

Monitoring will be through the Air Quality Action Plan Steering Group

Annual status report for air pollution and action plan updates

Development and Implementation of Croydon's AQAP

Partner Engagement

In developing/updating the action plan, the council will work with other local authorities, agencies, businesses and the local community to improve local air quality. Croydon Council will carry out the following engagement with partners:

- Articles in local newsletter
- Information on the councils website
- Information on 'love clean air' website
- Email briefings to community and voluntary sector organisations
- Attendance at festivals
- Drop in events in Surrey Street
- Focus groups
- Online Survey
- Articles in 'Our Croydon'
- Plasma Screen in lift lobbies
- Screen in Access Croydon

Consultation to be undertaken for the final AQAP

Yes/No	Consultee
Yes	The Secretary of State
Yes	The Environment Agency
Yes	Transport for London and the Mayor of London (who will provide a joint response)
Yes	Neighbouring local authorities
Yes	Other public authorities as appropriate
Yes	Bodies representing local business interests and other organisations as appropriate
Yes	Residents and businesses

4. Action Plan

This Matrix outlines 25 actions to consider delivering locally as part of Croydon's London Local Air Quality Management action planning obligations. This is not an exhaustive list. It is a list of actions which utilise the levers that are under borough control which may be used to improve air quality. Where possible each action includes: examples/case studies, an assessment of the possible benefits, and a provisional assessment of high-level risks.

The actions have been assessed against the perceived ease of delivery and the possible magnitude of air quality benefits, and these scores are then multiplied to give a priority rating (the highest being 1 and the lowest 15). In reality, the ease of delivery and possible benefits will clearly vary very significantly from borough to borough and will depend on the characteristics of the individual projects; these ratings should therefore be viewed as an indicative guide only, and boroughs will obviously need to consider local conditions when assessing the potential ease and benefits of actions.

The Matrix actions are divided into 6 categories: Emissions from developments and buildings; Public health and awareness raising; Delivery servicing and freight; Borough fleet actions; Localised solutions; and Cleaner transport. This document begins with a Main Table, summarising the actions and their priority level ratings. Each action within this Main Table contains internal links which lead to more detailed information on the action.

The Matrix will be a living document; it will be refreshed every five years, at which time actions may be added, removed or modified.

Air Quality Monitoring

Air quality monitoring is critical to understanding and addressing the problem. Borough monitoring networks are essential to this. They also inform and validate all modelling for London. Monitoring is the bedrock of the LLAQM (London Local Air Quality Management)

It is led by the Councils Pollution Team. An annual air quality status report is provided detailing air pollution and action plan updates and is approved by the GLA.

Air Quality Monitoring and other core statutory duties	Lead Services Organisations	Timescale	Why is Croydon Council doing this and what will it achieve?	Action
1. Maintaining and where possible expanding monitoring networks, and fulfilling other statutory duties.	Pollution Team	Ongoing	Monitoring is critical to understanding and addressing the problem. Borough monitoring networks are essential to this. Essential for enabling awareness raising and understanding the extent of the problem and identifying targets for action and funding. They also inform and validate all modelling for London.	•

Emissions from developments and buildings

The main air quality risks during construction and demolition are fugitive emissions from on-site activities, transport of materials, waste and staff to and from site (logistics) and emissions from on-site non-road mobile machinery (NRMM).

This is led by the Pollution Team both proactively reviewing Construction Logistics Plan and enforcement by officers where required

In addition wood burning is responsible for between 23 and 31 per cent of the urban derived PM2.5 in London. All London boroughs have declared Smoke Control Zones, under the Clean Air Act 1993, covering some or all their area. Emissions of dark smoke from chimneys are not allowed in these areas.

Emissions from developments and buildings	Lead Services Organisations	Timescale	Why is Croydon Council doing this and what will it achieve?	Action
2. Ensuring emissions from construction are minimised	Pollution Team	Ongoing	Minimise exposure of residents near developments. Avoids unnecessary emissions from construction sites.	Pollution Officers review all Construction and Logistics Plans for approval.
During construction, developers and contractors should follow the guidance set out in The Control of			Encourages planners, developers and local authorities to think about air quality through every stage of the development	Enforcement officers carry out visits following complaints regarding dust.
Dust and Emissions during Construction and Demolition SPG: carry out an Air Quality and Dust			and construction process.	The pollution team aim to employ construction compliance officer utilising section 106 monitoring fees
Risk Assessment and submit an Air Quality and				
Dust Management Plan for				

Emissions from developments and buildings	Lead Services Organisations	Timescale	Why is Croydon Council doing this and what will it achieve?	Action
the construction, implement mitigation				
3. Ensuring enforcement of Non Road Mobile Machinery (NRMM) air quality policies. As well as fugitive emissions from onsite activities, another major source of emissions from construction sites is from Non-Road Mobile Machinery (NRMM). NRMM used in the construction and infrastructure building sectors currently accounts for around seven per cent of NOx and eight per cent of PM10 emissions in London.	Pollution Team/Pan- London NRMM Group	Ongoing	Minimise exposure of residents near developments from the onset. Avoids unnecessary emissions from construction sites. NRMM contributes to a large proportion of emissions. The pan-London NRMM Low Emission Zone relies on consistent delivery and on-site enforcement by all boroughs to ensure it is effective and credible, and there is Mayor's Air Quality Funding available to support this	LB Merton currently undertake NRMM checks for many London local authorities and will continue to do so
4. Reducing emissions from combustion-based CHP To date Combustion-based	Pollution Team/ SCRER	Ongoing	Combustion-based CHP can be a significant source of local emissions so tackling this is an important priority.	The Pollution Team will work with Planning and the Procurement Team to ensure the most suitable abatement technology to reduce emissions

Emissions from developments and buildings	Lead Services Organisations	Timescale	Why is Croydon Council doing this and what will it achieve?	Action
Combined Heat and Power (CHP) plant, predominantly gasengine CHP, have frequently been used in new development in London as a costeffective way of producing low carbon heat. However, there is increasing evidence that CHP plants, particularly biomass or gas engine fuelled plant, can have a significant impact on local air quality compared to using gas boilers, if not effectively abated.				
5. Enforce Air Quality Neutral policy Air Quality Neutral is a benchmark standard for new buildings. It is designed to ensure that they do not emit more	Pollution Team/ SCRER	Ongoing	Reduces the contribution to pollution from new development Minimise exposure to residents of new developments from the onset	The pollution team will review all planning applications to ensure air quality neutral is incorporated into the planning application

Emissions from developments and buildings	Lead Services Organisations	Timescale	Why is Croydon Council doing this and what will it achieve?	Action
pollution than existing buildings of the same type. 6. Air Quality Positive is	Pollution Team/	Ongoing	Supports the creation and	The pollution team will review all
a new approach and it seeks to exploit the ability of large developments to shape their area to build in benefits for air quality.	SCRER		deployment of the infrastructure needed to support the widespread adoption of zero emission transport and zero emission buildings. Healthy Streets empowers local authorities, developers, local businesses and residents to consider how streets can be made to be nicer places to be. Wider benefits (safety, increased footfall and public health)	planning applications to ensure air quality positive incorporated into the planning application
7. Ensuring adequate, appropriate, and well located green space and infrastructure is included in new developments	Pollution Team/ SCRER	Ongoing	Numerous co-benefits from green infrastructure such as climate change adaptation, sustainable urban drainage, reduction of the urban heat	The Pollution Team will continue to seek options to improve green infrastructure. The main barrier being potential high costs for maintenance

de	missions from evelopments and uildings	Lead Services Organisations	Timescale	Why is Croydon Council doing this and what will it achieve?	Action
	Green space on new developments can provide a range of important functions. It can for example provide a way to set the building back from the kerbside thereby reducing exposure of occupants. Other green infrastructure such as trees, hedges and green walls can also provide a barrier between roads and new developments			island effect, biodiversity and quality of life	
8.	Control Zones to the whole of the borough. Currently only half the borough is a smoke control zone.	Pollution Team/ Public Health Department/Lon don wide wood burning project group	Ongoing	Raise awareness: Research suggests that many Londoners are unaware that they live in a Smoke Control Zone and are unintentionally breaching current legislation and consequences to the public. The AQAP 2017-22 consultation process found that residents responded that 50% strongly	Explore feasibility of extending the smoke control zone across the whole borough.

Emissions from developments and buildings	Lead Services Organisations	Timescale	Why is Croydon Council doing this and what will it achieve?	Action
9. Burning Wood Appropriately Reduce emissions from wood burning by undertaking an awareness campaign with residents to seek to ensure that the most appropriate wood burning methods are used	Pollution Team		agreed and 23% agreed to extend the smoke control to the whole of the borough Recent research suggests that wood burning is responsible for between 23 and 31 per cent of the urban derived PM2.5. Imperial College estimates that each year wood burning contributes between 23% and 31% of the PM2.5 emitted from within London. Reducing this would clearly have a huge impact on PM2.5 emissions This does not seek to ban wood burning, rather to encourage the correct fuels and that the most effective wood burning technology are used.	 An awareness campaign with residents to include the provision of visible advice on fuels and appliances at point of sale, as well as information on bonfires and barbeques. Engaging local suppliers within smoke control zones to ensure only appropriate technology and fuels are sold. This could include a recognition scheme for responsible vendors. Provide and publicise garden waste collection services to reduce bonfires Croydon is part of the London wide wood burning project: to date - undertaken an air quality survey with residents; produced press releases; guidance documents.
10. Promoting and delivering energy	Pollution Team/ Carbon Neutral	Ongoing	Gas boilers are the second largest individual source of NOx	Work with the Carbon Neutral Programme Manager and the Energy

Emissions from developments and buildings	Lead Services Organisations	Timescale	Why is Croydon Council doing this and what will it achieve?	Action
efficiency and energy supply retrofitting projects in workplaces and homes through EFL retrofit programmes such as RE:FIT, RE:NEW and through borough carbon offset funds. Gas boilers are the second largest individual source of NOx in London, they also contribute significantly to indoor air pollution.	Programme Manager/ Energy Team Leader		in London, they also contribute significantly to indoor air pollution. Directly reduces emissions and has co-benefits for carbon emissions and reducing fuel costs. Furthermore, there are existing frameworks to support this.	Team Leader regarding implementing this action

Public Health and awareness raising

The Council is committed to protect public health and to improve air quality. Boroughs have integrated Public Health Departments and responsibilities to deliver against the Public Health Outcomes Framework. It is therefore of critical importance that air quality teams work closely with Public Health.

Councils should ensure that Directors of Public Health (DPH's) are regularly briefed on the scale of the problem in their local authority area; what is being done and what is needed.

Public Health Officers are on the air quality steering groups and help to ensure air quality is prioritised and that work on this agenda is recognised and easily evaluated through checking success of outcomes. It is led through a combination of statutory services, the pollution team and public health

Public Health and awareness raising	Lead Services Organisations	Timescale	Why is Croydon Council doing this and what will it achieve?	Actions
11. Public Health department taking shared responsibility for borough air quality issues and implementation of Air Quality Action Plans.	Pollution Team /Public Health Department	Ongoing	Helps to ensure DPHs are fully informed of the scale of the problem. Protecting public health is at the heart of the Council's efforts to improve air quality. It is of critical importance that air quality teams work closely with Public Health. Ineffective engagement with the DPH could lead to air quality being viewed as a burden rather than a genuine Public Health issue.	Continued joint working with the Public Health Team
12. Engagement with businesses. Businesses are responsible for a large proportion of emissions in London	Pollution Team/ Carbon Neutral Programme Manager/ Head of Employment, Skills &	Autumn 2024	The council can use existing communication channels and relationships with BIDs and businesses. Reduces staff exposure as well as emissions. This	To work with the Carbon Neutral Programme Manager and the Head of Employment, Skills & Economic Development to deliver some of these actions

	Economic Development		provides an opportunity for businesses to work together to maximise benefits. For example, encouraging the businesses in an area to coordinate their deliveries and collections more efficiently, and adopt collective and/or collaborative.	
13. Supporting a direct alerts service such as Airtext, and promotion and dissemination of high pollution alert services.	Pollution Team	Ongoing	airTEXT is a tool that provides forecasts of air quality, UV, grass pollen and maximum and minimum temperature alerts to vulnerable people; this is a fundamental element of delivering on air quality duties. Using social media to help disseminate the Mayor's alerts is also a low-cost way to raise awareness and reduce exposure amongst residents.	The council will continue to provide the free air pollution alerts
14. Encourage schools to join the TfL Travel for Life scheme (formerly Stars scheme) STARS for primary schools will be renamed TfL Explorers.	Independent Travel, Streets & Environment	Programm e to start September 2024	Increases awareness of air quality as an issue and can increase support for measures to improve air quality and public health, e.g. smarter travel and reduced idling.	The Council to encourage more schools to join the TfL Travel for Life scheme. TfL Explorers for primary schools. TfL Pioneers for secondary schools

STARS for secondary schools will be renamed TfL Pioneers. STARS schools implement safer and sustainable travel initiatives, resulting in reductions in car use and increases in walking and cycling on the journey to school as well as more responsible use of public transport.			Protect children from the effects of poor air pollution around schools	
 15. Air quality in and around schools, and extending schools audits to all polluted schools (and potentially to other vulnerable groups, such as nurseries) Protect Croydon's schoolchildren by reducing their exposure to poor air quality. One of the programmes delivered to support this is the schools audit programme to identify measures to reduce pollution in and around the top of Croydon's most polluted schools. This includes Idling Vehicle projects and school streets 	Pollution Team	Programm e to start September 2024	The air quality audits identify measures to reduce pollution in and around Croydon's most polluted schools. Schools projects can help to reduce exposure and emissions and help target one of the most vulnerable groups. The council will continue to undertake idling vehicle patrols around schools and enforcement where complaints have been received. An application for funding to continue raising awareness around schools and idling has been submitted for MAQF.	Winterbourne Junior Girls' School has succeeded in gaining bronze accreditation and is now moving forward towards silver. To undertake air quality audits at 10 schools per year to do more to protect London's schoolchildren by reducing their exposure to poor air quality.

Delivery servicing and freight

The aim is reduce emissions from freight by encouraging a switch to lower emission vehicles, adopting smarter practices and reducing freight movements by better use of consolidated trips

This work is primarily led by Independent Travel, Streets & Environment

Delivery servicing and freight	Lead Services Organisations	Timescale	Why is Croydon Council doing this and what will it achieve?	Actions
16. Update of Procurement policies to reduce pollution from logistics and servicing. Boroughs carry out a number of high value procurements and so have a role to play in addressing emissions from vehicles used in the delivery of products/services they procure.		By September 2024	be using their procurement policy	
Procurement policies which favour the use of sustainability could also act as a catalyst to change the market, by prioritising companies			movements helps alleviate congestion	

Delivery servicing and freight	Lead Services Organisations	Timescale	Why is Croydon Council doing this and what will it achieve?	Actions
who incorporate sustainable measures			and improves road safety.	
17. Reducing emissions from deliveries to local businesses and residents. Almost all of London's freight is carried by road using diesel vehicles. Freight activity accounts for around a fifth of motor traffic in London. During the morning peak in central London this increases, so freight accounts for around a third of the total traffic.	Independent Travel, Streets & Environment	Ongoing	The aim is to reduce emissions from freight by encouraging a switch to lower emission vehicles, adopting smarter practices and reducing freight movements by better use of consolidated trips In addition reducing vehicle movements helps alleviate congestion and improves road safety	Actions to be confirmed
18. Reducing emissions from council fleets. The Mayor for London Transport Strategy (MTS) states that the Mayor and associated organisations will seek to make London's transport network zero	Procurement /Independent Travel	Ongoing	It is important for boroughs to be leading by example and fleets are directly within the control of the council.	To work with Procurement to ensure that the council is working towards network zero carbon by 2030

Delivery servicing and freight	Lead Services Organisations	Timescale	Why is Croydon Council doing this and what will it achieve?	Actions
carbon by 2030. This will also further improve air quality. To reach this ambitious target, the GLA group, TfL and other publicsector groups must lead by example.				

Borough Fleet Actions

The London Mayor's Transport Strategy (MTS) states that the London Mayor and associated organisations will seek to make London's transport network zero carbon by 2050. This will also further improve air quality. To reach this ambitious target, the GLA group, TfL and other public-sector groups must lead by example in the use of Ultra Low Emission Vehicles. Where possible, boroughs should examine the feasibility of updating their fleet with alternatively fuelled vehicles; hydrogen, electric, hybrid and bio-methane vehicles.

Boroughs should also seek to re-train fleet drivers to ensure vehicles are driven in the most low-emitting and fuel-efficient manner possible.

Borough Fleet Actions/ Reducing emissions from council fleets	Lead Services Organisations	Timescale	Why are we doing this and what will it achieve?	Actions

Borough Fleet Actions/ Reducing emissions from council fleets	Lead Services Organisations	Timescale	Why are we doing this and what will it achieve?	Actions
19. Increasing the number of hydrogen, electric, hybrid, bio-methane and petrol vehicles in the Borough's fleet This is complex and there are different needs for each borough.	Independent Travel Strategic Transport	Ongoing	leasing companies to gain value for money for cleaner	To be discussed with Procurement and service directorates with the aim of increasing the number of vehicles as part of our fleet as required

Localised Solutions

There are a number localised solutions to improve air quality such as Green Infrastructure (GI).

Green Infrastructure is moderate in terms of concentration benefits but does have a number of co-benefits and funding can be sourced through a variety of schemes.

Localised Solution	Lead Services Organisations	Timescale	Why are we doing this and what will it achieve?	Actions
20. Green infrastructure (GI) GI influences pollution dispersal and deposition. GI interacts with pollution formation and removal at regional and local scales. If designed properly, GI can help to mitigate poor air quality on a local-scale.	Pollution Team/ Spatial Planning	Ongoing	Green infrastructure schemes can transform urban areas and help improve public spaces. However, it can be hard to quantify their effectiveness in terms of reducing emissions.	Colleagues in Spatial Planning confirm planning guidance has been reviewed on the All London Green Grid. There are cost implications for the ongoing maintenance of any green infrastructure so it is important that any schemes include these measures
It should be noted however that GI can never remove all the pollutants from air. It also becomes less and less efficient the further away it is from sources of pollution. There is a commitment by the London Mayor to make London at least 50 per cent green by 2050.				

Cleaner Transport

It is well documented that road traffic emissions are one of the main sources of air pollution in London. It is therefore vital that there is effective communication between those managing air quality issues with boroughs and those managing traffic and travel.

Boroughs should ensure that internal transport teams are fully aware of the air quality issues affecting London, and that formal regular communication channels are in place.

Effective communication between teams could be achieved several ways, including: • Heads of Transport should sign off AQAPs and review them annually. • Air quality risks should be fully evaluated in all transport feasibility studies and proposals. • Provision of regular briefings to the Transport Team on local air quality issues and projects, and the location of hotspots/Focus Areas. • Making a requirement for an air quality official to attend transport steering groups, and vice versa. • Incorporating quality based targets within specific Transport job roles, ensuring accountability and delivery.

Cleaner Transport	Lead Services Organisations	Timescale	Why is Croydon Council doing this and what will it achieve?	Actions
21. Ensuring that Transport and Air Quality policies and projects are integrated	Pollution Team	Ongoing	To reduce air pollution levels To reduce carbon emissions To improve the walking and cycling environment Enhanced commercial environment	Effective communication between teams could be achieved several ways, including: Heads of Strategic Transport and Highways and Parking should sign off AQAPs and review them annually. Air quality risks should be fully evaluated in all transport feasibility studies and proposals. Provision of regular briefings to the Transport Team on local air quality issues and projects, and the location of hotspots/Focus Areas. Air quality officer to share minutes and vice versa.

Cleaner Transport	Lead Services Organisations	Timescale	Why is Croydon Council doing this and what will it achieve?	Actions
22. Discouraging vehicle idling Rule 123 of the Highway Code states drivers must not leave a parked vehicle unattended with the engine running or leave a vehicle engine running unnecessarily while it is stationary on a public road. Local authorities have the power to issue £20 fixed penalties for emission offences and stationary idling under The Road Traffic (Vehicle Emissions) (Fixed Penalty) (England) Regulations 2002.	Pollution Team	Ongoing	It is an easy action for people to take to reduce completely unnecessary emissions. Existing projects have found that drivers turned off engines when asked and there was no need to issue FPNs. The number of reports of idling vehicles reduced as a result and the project was considered a success.	The council to continue to undertake proactive and reactive idling vehicle visits and will co-ordinate this with school streets. Consider introducing 'no vehicle idling' areas, particularly where groups of vehicles congregate (such as outside schools, hospitals and care homes) and in areas where exposure to road-traffic-related air pollution is high. While hard to police these regulations in all locations it is possible to identify areas where groups of vehicles are currently idling to aid targeted action: • to enforce against idling • Using road signs to inform drivers about no-idling/no-idling zones. • Supporting school and community no idling campaigns A new application for MAQF has been submitted for an idling vehicle project around schools and hot spot areas Another MAQF project is aimed at working closely with Croydon University

Cleaner Transport	Lead Services Organisations	Timescale	Why is Croydon Council doing this and what will it achieve?	Actions
				Hospital to include idling vehicle awareness on the grounds and vicinity of the hospital.
23. Using parking charges to	Highways & Parking	Autumn 2024	Vehicle journeys are critical to the vitality of the borough. It is	Propose to revise parking charges to incentivise cleaner vehicles, including
incentivise the use of lower emission vehicles	Services		important that we take a balanced approach so these journeys have the minimum impact on the	the retention of discounts for these vehicle types.
			borough.	Ensure that planning and parking policy continually meets evolving needs, including Car Clubs & Electric Vehicle Parking Points.
24.Installation of Ultra- low Emission Vehicle (ULEV) infrastructure (electric vehicle charging points, rapid electric vehicle charging point and hydrogen refuelling stations)	Independent Travel/ Strategic Transport	Ongoing	To succeed in making the transition to Ultra Low Emission Vehicles, Croydon needs a major expansion in electric charging and possibly hydrogen infrastructure. Reduces emissions and helps raise awareness of and familiarity with EVs amongst a broader audience.	Develop a policy which allows for further growth in EV charging points when a certain number of electric vehicles are registered in an area allows for continued growth of the new technology.

Cleaner Transport	Lead Services Organisations	Timescale	Why is Croydon Council doing this and what will it achieve?	Actions
25. Provision of infrastructure to enable Active Travel measures The 'Neighbourhoods Approach' is a framework that puts people and their health at the heart of the decision making, helping everyone to use cars less and to walk, cycle and use public transport more.	Highways & Parking Services	Ongoing	Better walking and cycling environments can connect communities and provide a welcoming and inclusive city for everyone. Investing in walking and cycling infrastructure enables increased activity levels amongst local communities. This provides benefits for individual health, the NHS, and for transport as a whole. Research shows that if every Londoner walked or cycled for 20 minutes a day, it could save the NHS £1.7bn in treatment costs over the next 25 years. Encourages more active travel which has a positive impact on public health (reduced rates of depression, dementia and hip fractures, amongst other benefits) and can reduce dependency on cars, improving local air quality.	to encourage Sustainable and Active travel. Improve the flow of people and goods into and out of the town centre Prioritise the access and safety of vulnerable road users (people with disabilities, cyclists, pedestrians) Improve bus, tram and taxi access Improve delivery and customer access for businesses Improve the quality of life for residents. Improve the environment